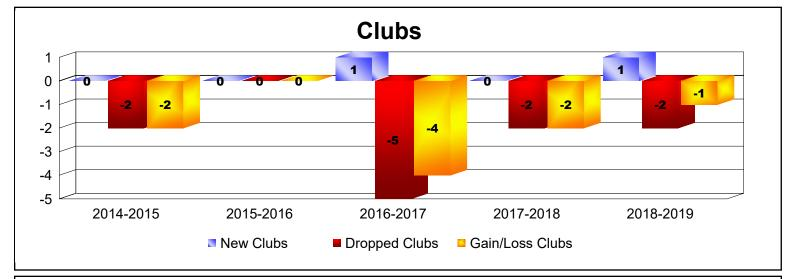
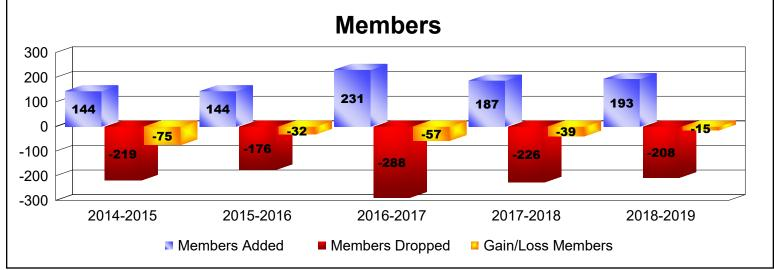
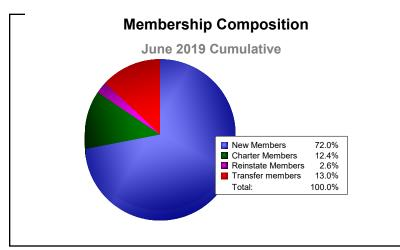
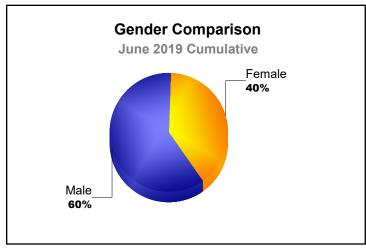
District 201N3 As of June 2019 Cumulative

Year	New Clubs	Dropped Clubs	Gain/ Loss Clubs	New Members	Charter Members	Reinstate Members	Transfer Members	Total Member Added	Total Members Dropped	Gain/ Loss Members
2014-2015	0	-2	-2	112	5	4	23	144	-219	-75
2015-2016	0	0	0	116	1	10	17	144	-176	-32
2016-2017	1	-5	-4	123	50	11	47	231	-288	-57
2017-2018	0	-2	-2	152	9	8	18	187	-226	-39
2018-2019	1	-2	-1	139	24	5	25	193	-208	-15
Average	0	-2	-2	128	18	8	26	180	-223	-44









MBR0065 Page 1 of 1 10/23/2019 1:29:17PM